## A joint collaboration between Stark County Public Health Agencies:

Alliance City Health Department Massillon City Health Department

Canton City Public Health Stark County Health Department

Stark County, Ohio March 9, 2021 Epi Report

COVID-19 Snapshot Stark County, Ohio as of 6:00pm March 9, 2021 Stark County is currently at a Level 3 (Red) Status as indicated by the Ohio Public Health Advisory System-Indicators 1, 2 & 3 were met.

For information on the Ohio Public Health Advisory System, please visit: https://coronavirus.ohio.gov/wps/portal/gov/covid-19/public-health-advisory-

# Confirmed Cases

Total: 25,574

Active/Open Cases: 14,536

Closed: (includes Deaths) 11.038

Closed due to Death: 755

## Probable Cases

Total: 4,166

Active/Open Cases: 2,450

Closed: (includes Deaths) 1,716

Closed due to Death: 138

# Hospitalized Confirmed & Probable Cases

Yes: (includes ICU) 1,680

> Yes, ICU: 150

Discharged: 894

## Age Range

Confirmed Cases: <1-108

Hospitalized in Confirmed Cases: <1-105

> Deaths in Confirmed Cases: 21-108

All data contained is preliminary and is subject to change as more information is reported to Ohio Department of Health (ODH). Data presented in this document is based on data as of 3.9.2021 6:00 pm (for Stark County data) and/or 2:00pm (for Ohio data). Cases from previous days are likely to change as more information is entered. Caution should be exercised as data is subject to change. Numbers may differ from ODH depending on time data was accessed.

For questions regarding this report, please contact: Amanda Archer, MPH <a href="mailto:aarcher@cantonhealth.org">aarcher@cantonhealth.org</a>
Jessica Boley, RD, LD <a href="mailto:jboley@cantonhealth.org">jboley@cantonhealth.org</a>
Chelsea Sadinski, MPH SadinskiC@starkhealth.org













## **Stark County Epi Situational Report - COVID-19** Table 1 as of: 3/9/2021 6:00PM

Next report scheduled: 3/9/2021

Cases Reported to Stark LHDs					
Data as of 3.9.2021 18:00					
Positive/Confirmed	25,574				
Hospitalized	1,645	6.43%			
ICU Admissions	146	0.57%			
Deaths in Confirmed					
Cases	755	2.95%			
Probable Cases	4,166				
Deaths in Probable					
Cases	138				

Cases Reported to ODH						
Data as of 3.5.2021 14:00						
Positive/Confirmed	838,235					
Hospitalized*	51,097	6.10%				
ICU Admissions*	7,240	0.86%				
Probable Cases	143,383					
COVID related deaths of Ohio Residents						
17,662						
*Hospitalized & ICU includes confirmed & probable						

## **Descriptive Statistics for Stark County Confirmed Cases**

Gender					
	Confirmed Cases Deaths				
Male	11,187	400			
Female	14,074	55.0%	354		
Unknown	313	1.2%	1		
Total	25,574		755		

Ethnicity						
	Hispanic	Non-Hisp	Unknown*			
Count	334	13,358	11,882			
%	1.3%	52.2%	46.5%			

Race						
			Asian/Pacific	American		
	White	Black	Islander	Indian/Alaskan	Other	Unknown*
Count	14,140	1,674	99	43	635	8,983
%	55.3%	6.5%	0.4%	0.2%	2.5%	35.1%


<sup>\*</sup>Unknown counts includes refused to answer responses

## **Hospitalization Information for Stark County Confirmed Cases-Cumulative Counts**

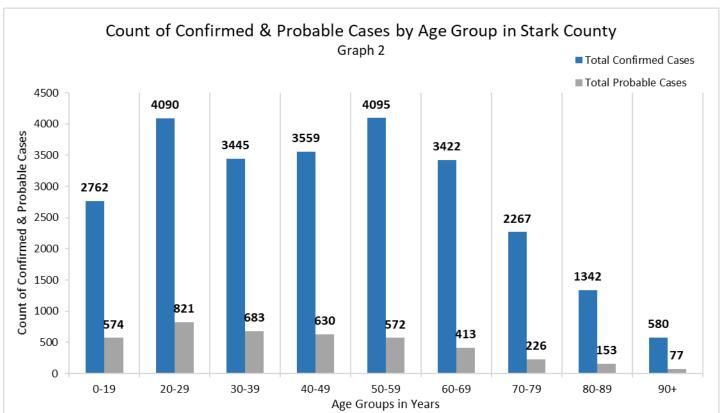
Hospitalized If hospitalized, in ICU		n ICU?	Discharged from Hospital					
Yes	1,645	6.4%	Yes	146	9%	ICU	111	
No	23,568	92.2%	No	1,499	91%	Other	753	
Unknown	361	1.4%				Some cases may be discharged due to death.		
							ueatii.	

## Stark County Vaccination Update as of 3/9/2021

Current Vaccination Groups Eligible	Vaccine Started	Vaccine Completed	
Phases 1A, 1B, 1C, 2A	Count: 59,647	Count: 35,835	
	16.09% of population	9.67% of population	

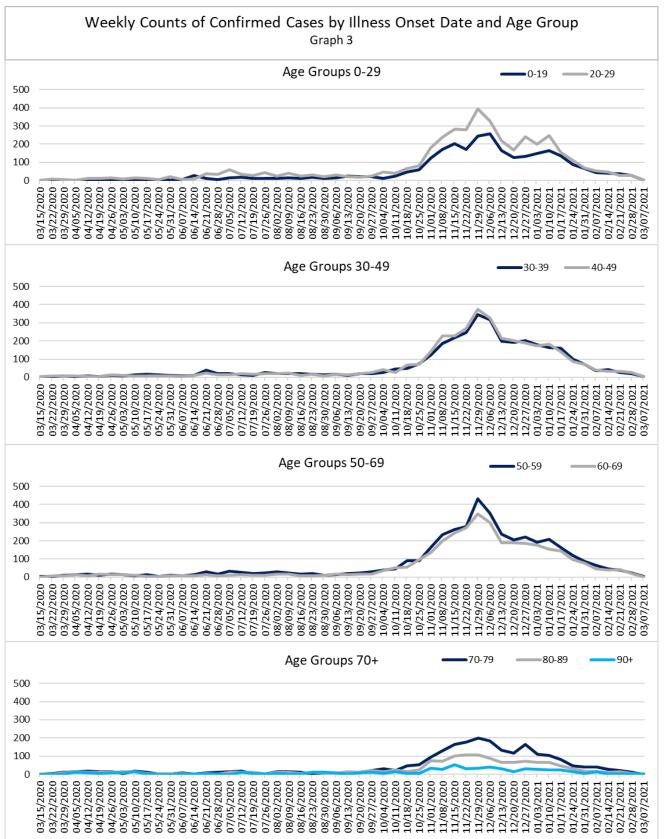


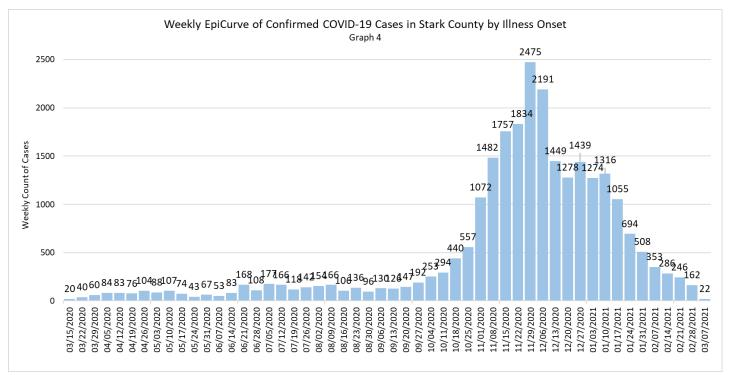
Graph 1 shows the incidence of signs and symptoms reported in documented symptomatic confirmed cases. Cases that have no symptoms documented or are documented asymptomatic are not included. We have combined fever (documented >100.4) & subjective fever. This is due to recognizing that everyone does not own a thermometer and therefore cannot give an actual temperature to flag the indicator. We are hoping these changes will provide a clearer picture regarding symptoms present.



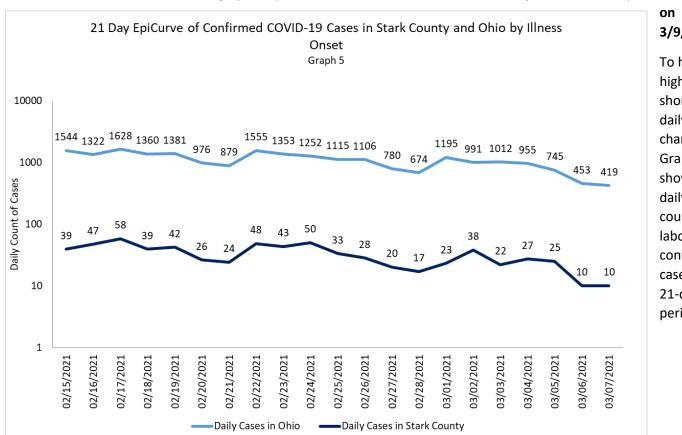
Graph 2 shows the cumulative number of laboratory-confirmed and probable cases by age group. There are 17 probable cases and 12 confirmed cases in which date of birth is currently unknown and not shown in graph above.

Graph 3 shows a breakdown of confirmed cases by week by age groups. There are 12 confirmed cases in which date of birth is currently unknown and not shown in graph below. As with all data contained in this report, caution is advised when looking at the past 2-3 weeks of data due to delays in testing results. Graphs only show 52-weeks' worth of data.



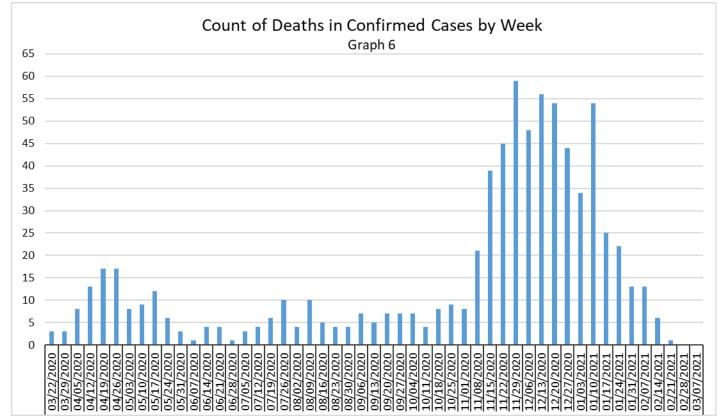


Graph 4 shows the EpiCurve which displays the total number of laboratory-confirmed cases per week, based on the illness onset date for Stark County. If the illness onset date is not available, the earliest known date is utilized, which could be the date the specimen was collected, the date of the test results or the date reported to the local health department. Counts will change as additional information is collected. Stark County's first confirmed case reported an illness onset date of 2/25/2020 but graph only contains 52 weeks of data. **This data only includes data up until 6:00 pm** 



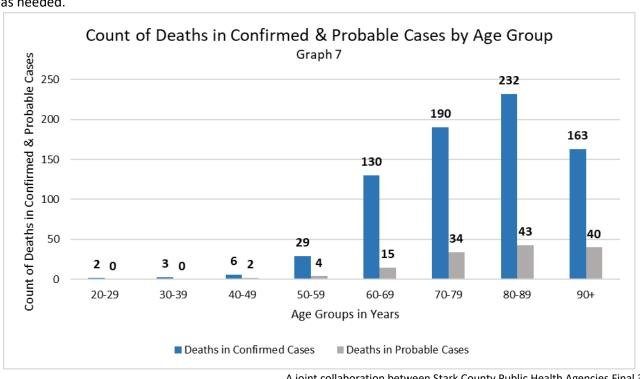
on 3/9/2021.

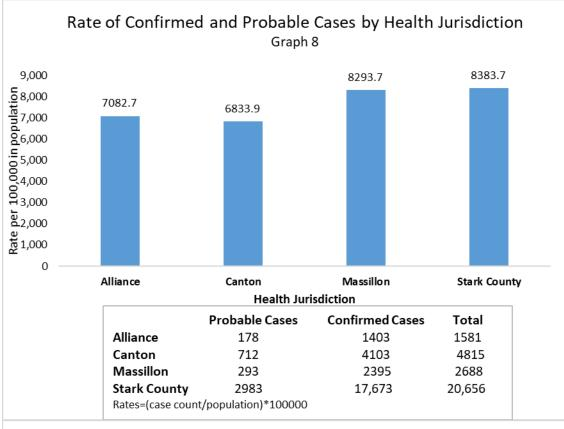
To help highlight short-term daily changes, Graph 5 shows daily counts of laboratory confirmed cases for a 21-day period.



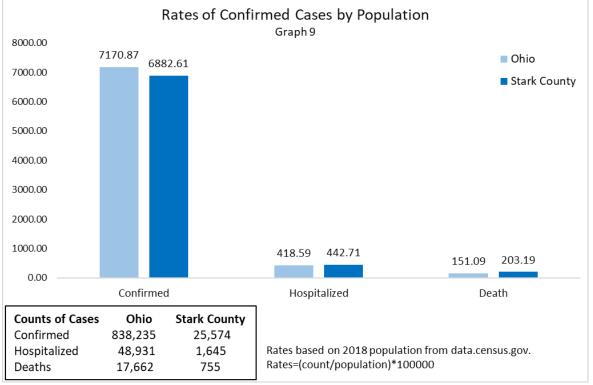
Graph 6 is a breakdown of death counts in laboratory-confirmed cases by week in which the death occurred. Includes only deaths reported to the local health department as of 6:00 pm on 3/9/2021. This isn't an automated process which is why it may be a week or longer for a death to be documented. Please see last page of report for additional information regarding deaths.

Graph 7 shows the breakdown in deaths in confirmed and probable cases by age group. Additional age groups will be added as needed.



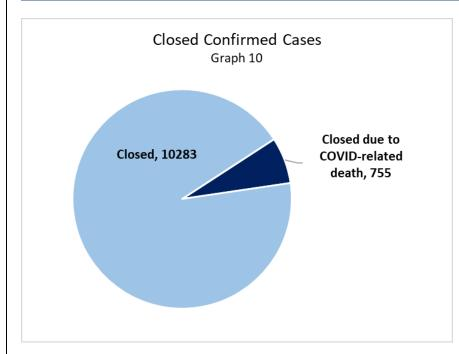


Graph 8 shows the rate of cumulative confirmed and probable cases by Stark County jurisdictions. Alliance, Canton and Massillon jurisdictions covers those within those particular city limits. **Stark County** jurisdiction covers all other areas outside of those three city limits. Rates calculated by 2018 population census data.



Graph 9 shows the rates dependent on the 2018 population in Ohio and Stark County. This graph works to compare cases in different populations by normalizing the cases per 100,000 persons.

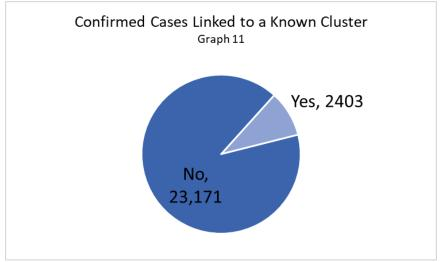
- Ohio's rate of laboratory confirmed cases is 1.0x higher than those in Stark County.
- Stark County's rate of laboratory confirmed cases who require hospitalization is 1.1x higher than Ohio's rate.
- Stark County's rate of death due to COVID-19 complications is 1.3x higher than Ohio's rate.



Graph 10 is the count of confirmed cases closed or closed due to death. Stark County has a total of 11,038 cases closed of which 755 are due to death.

Cases can be closed for the following reasons:

- The person passed away. Can be either COVID-related or not COVID-related.
- Symptoms have resolved in that case.
- The person is no longer being followed by the local health department.



A cluster is defined as 2 or more cases with a common time and place of exposure. In Stark County, commonly these are work place, congregate living or family event/party settings. Additionally, cases that were exposed to original case members of the cluster and they subsequently became ill are also then linked to the original cluster.

We have removed the graph associated with health care workers and long-term care facilities. For more information on long-term care facilities including breakdown by facility and by resident/staff, please visit: <a href="https://coronavirus.ohio.gov/wps/portal/gov/covid-19/dashboards/long-term-care-facilities/cases/">https://coronavirus.ohio.gov/wps/portal/gov/covid-19/dashboards/long-term-care-facilities/mortality</a>

Background from www.cdc.gov: Coronavirus disease 2019 (COVID-19) is a respiratory illness that can spread from person to person. The virus that causes COVID-19 is a novel coronavirus that was first identified during an investigation into an outbreak in Wuhan, China.

### Confirmed

• Meets confirmatory laboratory evidence. NOTE: Asymptomatic infections are reportable as confirmed cases.

#### Probable

- Meets presumptive laboratory evidence AND was reported on or after November 1, 2020; OR o For reports received prior to November 1, 2020: meets presumptive laboratory evidence AND either clinical criteria OR epidemiologic linkage; OR
- Meets clinical criteria AND epidemiologic linkage with no confirmatory laboratory testing performed for SARS-CoV-2; OR
- Meets vital records criteria with no confirmatory laboratory evidence for SARS-CoV-2.

Counts and rates are based on date of illness onset. If onset date is unknown, the earliest known date is utilized. Any rates based on counts less than 10 are considered unreliable and caution should be exercised when interpreting. Due to testing restrictions, data may be skewed. Report compiled by Canton City Public Health.

Data is sourced from: coronavirus.ohio.gov, ODH data warehouse, and census.gov. "These data were provided by the Ohio Department of Health. The Department specifically disclaims responsibility for any analyses, interpretations or conclusions."

Beginning March 2, 2021, ODH changed from using Ohio Disease Reporting System (ODRS) for mortality data to utilizing Electronic Death Registration System (EDRS) data. This allows only deaths which have been verified by the CDC's National Center for Health Statistics (NCHS) to be included on the ODH website. This data is not updated daily. For the time being, Stark County will continue to utilize mortality data for ODRS with the disclaimer that data is considered preliminary and subject to change.

For information regarding test priorities, please visit: <a href="https://coronavirus.ohio.gov/static/docs/COVID-19-Testing-Guidance.pdf">https://coronavirus.ohio.gov/static/docs/COVID-19-Testing-Guidance.pdf</a>

For information regarding testing sites, please visit: <a href="https://coronavirus.ohio.gov/wps/portal/gov/covid-19/testing-ch-centers/">https://coronavirus.ohio.gov/wps/portal/gov/covid-19/testing-ch-centers/</a>

For information on Restart Stark, including guidance and resources for Stark County, please visit: <a href="https://coronavirus-response-stark-county-resources-stark-county-new-response-stark-county-resources-stark-county-new-response-stark-county-new-resources-stark-county-new-response-stark-county-new-response-stark-county-new-resources-stark-county-new-response-stark-county-new-resources-stark-county-new-response-stark-county-n

For information on the Ohio Public Health Advisory System, please visit: https://coronavirus.ohio.gov/wps/portal/gov/covid-19/public-health-advisory-system/

For information on testing Statewide, please visit: <a href="https://coronavirus.ohio.gov/wps/portal/gov/covid-19/dashboards/key-metrics/testing">https://coronavirus.ohio.gov/wps/portal/gov/covid-19/dashboards/key-metrics/testing</a>

For information on vaccinations, please visit: <a href="https://coronavirus.ohio.gov/wps/portal/gov/covid-19/covid-19-vaccination-program">https://coronavirus.ohio.gov/wps/portal/gov/covid-19/covid-19-vaccination-program</a>